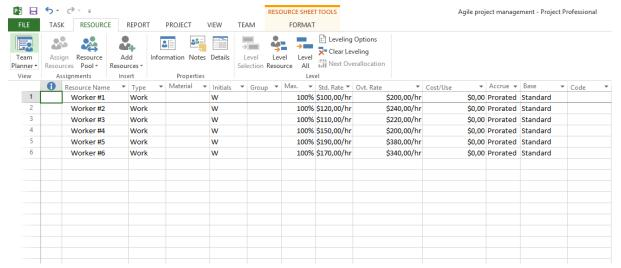
The Project is developing a social media website to used in a Company. We seperated the main 9 task under 3 sprints and these jobs will done with 6 Workers.

Product Backlog;

	0	ltem Type	Task Name ▼	Work 🔻	Sprint Number 🔻	Priority -	Resource Na
2		Work Item	Creating Database	30 hrs	1	500	Worker #3
3		Work Item	Develop Website Software Skeleton	40 hrs	1	500	Worker #6; Worker #4
4		Work Item	Create User Login Page	30 hrs	1	500	Worker #1
6		Work Item	Develop User Database Search Engine	20 hrs	2	500	Worker #6
7		Work Item	Develop Encryption Algorithm	20 hrs	2	500	Worker #2
8		Work Item	Create User's Homepage Template	40 hrs	2	500	Worker #5
10		Work Item	Develop Chat Software	30 hrs	3	500	Worker #6
11		Work Item	Create User Interface	5 hrs	3	500	Worker #2[
12		Work Item	Develop Video Conference Software	10 hrs	3	500	Worker #1[

PRODUCT BACKLOG

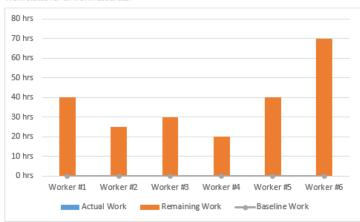


Resources Overview:

RESOURCE OVERVIEW

RESOURCE STATS

Work status for all work resources.



RESOURCE STATUS

Remaing work for all work resources.

Name	Start	Finish	Remaining Work
Worker #1	Tue 29.12.15	Fri 29.1.16	40 hrs
Worker #2	Wed 6.1.16	Tue 26.1.16	25 hrs
Worker #3	Mon 21.12.15	Thu 24.12.15	30 hrs
Worker #4	Thu 24.12.15	Tue 29.12.15	20 hrs
Worker #5	Mon 11.1.16	Fri 15.1.16	40 hrs
Worker #6	Thu 24.12.15	Thu 21.1.16	70 hrs

RESOURCE OVERVIEW

Cost Overview

COST OVERVIEW

MON 21.12.15- FRİ 29.1.16

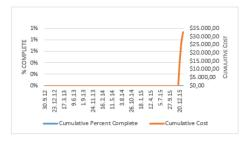


COST STATUS
Cost status for top level tasks.

Name	Actual Cost	Remaining Cost	Baseline Cost	Cost	Cost Variance
Sprint #1	\$0,00	\$0,00	\$0,00	\$0,00	\$0,00
Creating Database	\$0,00	\$3.300,00	\$0,00	\$3.300,00	\$3.300,00
Develop Website Software Skeleton	\$0,00	\$6.400,00	\$0,00	\$6.400,00	\$6.400,00
Create User Login Page	\$0,00	\$3.000,00	\$0,00	\$3.000,00	\$3.000,00
Sprint #2	\$0,00	\$0,00	\$0,00	\$0,00	\$0,00
Develop User Database Search Engine	\$0,00	\$3.400,00	\$0,00	\$3.400,00	\$3.400,00
Develop Encryption Algorithm	\$0,00	\$2.400,00	\$0,00	\$2.400,00	\$2.400,00
Create User's Homepage Template	\$0,00	\$7.600,00	\$0,00	\$7.600,00	\$7.600,00
Sprint #3	\$0,00	\$0,00	\$0,00	\$0,00	\$0,00
Develop Chat Software	\$0,00	\$5.100,00	\$0,00	\$5.100,00	\$5.100,00
Create User Interface	\$0,00	\$600,00	\$0,00	\$600,00	\$600,00
Develop Video Conference Software	\$0,00	\$1.000,00	\$0,00	\$1.000,00	\$1.000,00

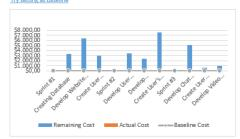
PROGRESS VERSUS COST

Progress made versus the cost spent over time. If % Complete line below the cumulative cost line, your project may be over budget.



COST STATUS
Cost status for all top-level tasks. Is your baseline zero?

Try setting as baseline



COST OVERVIEW

Gannt Chart

